Biomonitoring of chlorpyrifos exposure and health risk assessment among applicators on rice farms in Ghana

Albert Atabila^{a,*}, Ross Sadler^a, Dung Tri Phung^a, Jonathan N. Hogarh^b, Stewart Carswell^c, Scott Turner^c, Renu Patel^c, Des Connell^a, and Cordia Chu^a

^a Centre for Environment and Population Health, Griffith School of Environment, Griffith University, 170 Kessels Road, Nathan, QLD 4111, Australia.

^b Department of Environmental Science, College of Science, Kwame Nkrumah University of Science and Technology, Kumasi, Ghana.

^c Queensland Health Forensic and Scientific Services, 39 Kessels Road, Coopers Plains, QLD 4108, Australia.

* Corresponding author's contact details-Email: <u>albert.atabila@griffithuni.edu.au</u> Telephone: +61 7 3735 4124 Fax: +61 7 3735 5318

Acknowledgements

This study was supported with funding from Griffith University (Griffith University International Postgraduate Research Scholarship, Griffith University Postgraduate Research Scholarship), Griffith School of Environment (PhD fieldwork fund), Griffith School of Engineering, the Organic Chemistry Department of Queensland Health Forensic and Scientific Services and Dr. Ross Sadler. Special thanks go to the rice farmers of Asutsuare and Akuse (Ghana), as well as the staff of Kpong Irrigation Scheme (Asutsuare, Ghana), particularly Albert F. Swatson, Raphael Edifor, Samuel Kwakye and Moses Kodjotse, for their tremendous support during the field work. The authors are also grateful to Mrs. Benedicta Adewuti, Martin Amega-Yevu and Ishmael Sumaila Narteh of Osukoku Health Centre (Asutsuare) for their assistance during the fieldwork.

Abstract

Chlorpyrifos is a neurotoxic insecticide that is widely used in the agricultural sector of Ghana. The main objective of this study was to evaluate the levels of chlorpyrifos exposure and health risk among applicators (n = 21) on irrigated rice farms in Ghana, based on a typical application event. Pre- and post-application urine samples (24-hour) were collected from the applicators and analysed for 3, 5, 6-trichloro-2-pyridinol (TCP), using LC-MS/MS. The levels of chlorpyrifos absorbed dose with the applicators were estimated from the urinary TCP levels. Prior to application, the median absorbed dose of chlorpyrifos (background exposure) with the applicators was 0.2 µg/kg/day (range, 0.05 to 2 µg/kg/day). Following application, the median absorbed dose of chlorpyrifos (application exposure) increased 30-fold to 6 µg/kg/day (range, 0.7 to 74 μ g/kg/day). The mean elimination half-life (t_{1/2}) of chlorpyrifos was calculated to be 50 hours. Hazard Quotient (HQ) values (HQ > 1) obtained with the chronic (10 μ g/kg/day) and acute (100 µg/kg/day) guideline values of the WHO suggested no risk of chronic or acute health effects, respectively, among both the median- and 5%-highly exposed groups. However, HQ values (HQ > 1) obtained with the chronic (0.3 $\mu g/kg/day$) and acute (5 $\mu g/kg/day$) guideline values of the USEPA suggested risk of chronic and acute health effects, respectively, among both the median- and 5%-highly exposed groups. The quantity of chlorpyrifos formulation applied, spraying duration and the number of spray tanks applied significantly correlated with the absorbed dose levels of chlorpyrifos from application exposure; and therefore, suggest means to reduce exposure and consequent health risk among the applicators.

Keywords:

biomonitoring; biomarker; chlorpyrifos; pesticide; exposure assessment; risk assessment

1.0 Introduction

Chlorpyrifos [O, O-diethyl O-(3, 5, 6-trichloro-2-pyridyl) phosphorothioate] is a broadspectrum organophosphate insecticide that is commonly used worldwide for the control of agricultural, ornamental, public health and structural pests (Eaton et al. 2008; Grube et al. 2011; John and Shaike 2015). Chlorpyrifos is neurotoxic with its main mechanism of toxicity expressed through inhibition of the enzyme acetylcholinesterase (AChE- EC 3.1.1.7), which is responsible for the breakdown of the neurotransmitter, acetylcholine (Das et al. 2006; Garabrant et al. 2009). This action leads to overstimulation of muscarinic and nicotinic receptors leading to acute adverse effects, such as tremor, paralysis, confusion, convulsion, coma, and gastro-intestinal distress (Colombo et al. 2005; Costa 2006; Yang and Deng 2007). In addition, chronic health effects, such as developmental and neurobehavioral anomalies, have been associated with chlorpyrifos (Rauh et al. 2012; Whyatt et al. 2004).

Agriculture contributes over 30% to Ghana's Gross Domestic Product (GDP), providing livelihood for over 50% of the labour force (Kolavalli et al. 2012). The agricultural sector in Ghana relies substantially on the use of pesticides (Fosu-Mensah et al. 2016; Gerken et al. 2001), with chlorpyrifos being one of the most commonly used (Amoah et al. 2006). But unsafe pesticide handling practices (Mattah et al. 2015; Okoffo et al. 2016) put applicators at risk of excessive exposure and adverse health effects. However, evaluation of the levels of chlorpyrifos exposure among applicators in Ghana are limited, despite the potential health risks.

TCP (3, 5, 6-trichloro-2-pyridinol) is the primary metabolite of chlorpyrifos (Nolan et al. 1984) (Figure 1). In humans exposed to chlorpyrifos, TCP is excreted mainly via the urinary pathway. Urinary TCP has therefore been widely used as a biomarker to evaluate exposure to chlorpyrifos (Alexander et al. 2006; Baker et al. 2005; Farahat et al. 2011; Phung et al. 2012b). A major advantage of the use of TCP is that, it incorporates exposure from all routes and therefore gives an overall measure of exposure (Albertini et al. 2006; Barr and Angerer 2006). However, a disadvantage of this approach is that, there are multiple sources of TCP in the environment, such as from water and food (background exposure), in addition to occupational sources. Therefore, measured TCP levels in occupationally exposed individuals may incorporates exposure from non-occupational pathways, leading to over-estimation of occupational exposure (Barr and Angerer 2006; Eaton et al. 2008; Lu et al. 2005). Nonetheless, this challenge can be addressed by correcting occupational TCP levels for background TCP levels.

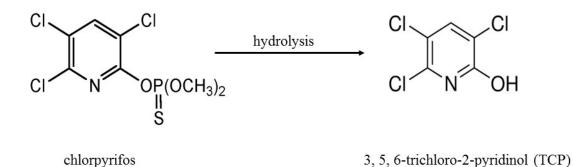


Fig. 1 Chemical structure of chlorpyrifos and its hydrolysed metabolite 3, 5, 6-trichloro-2-pyridinol

The main objective of this study was to evaluate chlorpyrifos exposure and consequent health risk, based on urinary TCP, among applicators who frequently use the insecticide on irrigated rice farms in Ghana.

2.0 Methods

2.1 Study Area and Participants

The study was conducted from 5th to 31st December 2015, with a group of applicators who grow rice with irrigation in the southern part of Ghana, under small scale (< 2 ha) farming conditions. All of the applicators of the study sprayed rice crops with chlorpyrifos (Dursban - 480g/L Emulsifiable Concentrate), using hand-pressurized knapsack spraying devices that were carried on the back. In the process of spraying, the applicators positioned the lance of the spray device at their front above the crops while spraying and walking forward through the sprayed area and spray cloud.

Information about the study and request for particitrousers were circulated among the applicators through local Agricultural Extension Officers. Applicators (n = 21) who expressed an interest in participation, ready to satisfy the study requirements (Section 2.3) and had their pesticide application schedule fall within the sampling period were selected. Ethical approval for the study was obtained from Ghana Health Service Ethical Review Committee (GHS-ERC: 10/07/15) and Griffith University Human Ethics Committee (ENV/24/15/HREC).

2.2 Urine Sampling Procedure

This exposure assessment study was based on a single pesticide application event for each applicator on separate occasions. Information, such as Personal Protective Equipment (PPE)

usage, type of clothing worn, application duration, quantity of insecticide applied, number of spray tanks, crop height, farm size, as well as incidences of spills and leakages were observed and recorded during the spray event. Also, information on age, educational level, exposure frequency and exposure duration (work lifetime) of the applicators were collected using a questionnaire.

Prior to sampling, the applicators were given one-day training on self-sampling procedures for taking 24-hour urine samples. In the evening preceding the sampling days, each applicator was given a set of sampling items, which comprised an ice chest (8 L), ice packs, and a plastic jar (2 L) to keep the urine samples at 4°C. Each applicator was required to submit six 24-hour urine samples, which included one sample before the application day (background sample), one sample during the application day (from start of application to the same time of the subsequent day), and four samples at 24- hour intervals after the end of the application day (post-application) sampling period. The applicators were requested not to apply chlorpyrifos for at least one week prior to the first sampling day and another week after the application day.

Three aliquots were prepared from each sample and stored in HDPE bottles (60 mL). One set of the aliquot samples was analysed for creatinine at Patholab Solutions in Accra. The second set was shipped with dry ice (20 kg) by air to Queensland Health Forensics and Scientific Services (QHFSS) in Brisbane for TCP analysis. The third set of the aliquot samples was kept as a reserve. All the samples were stored at -25°C until analysis.

2.3 Analysis of Urinary TCP

Aliquots of urine (1 mL) were spiked with isotopically labelled TCP ($^{13}C_5$ -TCP, Toronto Research Chemicals, Toronto, Canada), adjusted to pH >12 with 10M NaOH and hydrolysed at 60°C for two hours. The samples were then adjusted to pH < 3 with 42.5% w/w H₃PO₄ and 0.45 µm filtered (13mm Phenex RC, Phenomenex, Torrance, USA). The prepared samples were analysed by Liquid Chromatography Tandem Mass Spectrometry (LC-MS/MS) in positive ESI mode on a Shimadzu Prominence UFLC (Kyoto, Japan) coupled to an Applied Biosystems API 4000 mass spectrometer (Framingham, USA) using a Kinetex C18 column (50x2.1mm, 5µm, Phenomenex, Torrance, USA) and a 1% to 95% methanol gradient with 0.1% acetic acid.

Quality control of the analysis phase consisted of duplicate samples, spiked samples, conjugate spiked samples, blank samples, spiked blank samples, and conjugate spiked blank samples run every 20th samples. Synthetic urine, as per Method 6301.02 of the Centre for Disease Control and Prevention (CDC), was used as the blank matrix. Conjugate spiked samples were spiked with TCP Glucuronide (Carbosynth, Compton, UK) to monitor hydrolysis performance. TCP for spiked samples and standards was sourced from Dr. Ehrenstorfer GmbH (Augsburg, Germany). QHFSS is accredited by the National Association of Testing Authorities (NATA, Australia) and complies with ISO 17025 standards for chemical testing.

2.4 Analysis of Urinary Creatinine

Urinary creatinine concentrations were determined and used to normalize the urinary TCP concentrations, to compensate for urine volume variation (Barr et al. 2005; Cocker et al. 2011). Determination of creatinine was based on the kinetic Jaffe reaction colorimetric method

(Mohabbati-Kalejahi et al. 2012). The analysis was carried out using a Mindray BS-120 automated analyzer (Shenzhen Mindray Bio-Medical Electronics Co., Ltd). Duplicate of every 10th sample was analysed and the average duplicate analysis comparison was 2.5%.

2.5 Estimation of Chlorpyrifos Absorbed Dose Levels

2.5.1 Absorbed Daily Dose of Chlorpyrifos from Application Exposure (ADD_A)

Using the post-application urinary TCP levels (Table 6.7) the levels of Absorbed Daily Dose of chlorpyrifos from application exposure (ADD_A) (acute application exposure) were calculated from the equation below (Fenske et al. 2012; Phung et al. 2012a):

$$ADD_A (\mu g/kg/day) = [C \times Cn \times CF \times (MW_{CPF}/MW_{TCP})]/BW$$
 Equation 1

where, C is the concentration of TCP excreted per day (μ g/g creatinine); Cn, expected mass of creatinine excreted per day(g/day); CF, correction factor of 100/70 for urinary TCP (about 70% of chlorpyrifos is excreted as TCP in urine) (Nolan et al. 1984); MW_{CPF}, the molecular weight of chlorpyrifos (350.6g/mol); MW_{TCP} the molecular weight of TCP (198.5g/mol); and BW, the body weight of each applicator (kg).

2.5.2 Lifetime Average Daily Dose of Chlorpyrifos from Application Exposure (LADD_A)

The levels of Lifetime Average Daily Dose of Chlorpyrifos from application Exposure (LADD_A) (chronic application exposure) were estimated from the ADD_A levels using

additional data, to calculate long term occupational exposure. The estimation was done using the equation below (Health Canada, 2014; Phung et al. 2012a; USEPA, 2007):

$$LADD_A = (ADD_A \times EF \times ED)/AT$$
 Equation 2

where, ADD_A (µg/kg/day) is the Absorbed Daily Dose of chlorpyrifos from application exposure; EF, the Exposure Frequency (number of applications in days per year); ED, the Exposure Duration (work lifetime years); and AT, the Averaging Time [(life expectancy at birth in years – application start age in years) x 365 days/ year]. The life expectancy at birth for men in Ghana is 62 years (WHO, 2015).

2.5.3 Lifetime Average Daily Dose of Chlorpyrifos from Background Exposure (LADD_B)

The levels of Lifetime Average Daily Dose of chlorpyrifos from background exposure (LADD_B) were estimated from the background urinary TCP levels of the applicators. Unlike the LADD_A levels, the LADD_B levels were not estimated from acute exposure (ADD). Rather, LADD_B levels were based on direct TCP measurements from daily background exposure. Therefore, it was unnecessary to apply estimation factors such as Exposure Frequency (EF), Exposure Duration (ED) and Averaging Time (AT). Thus, the LADD_B levels were estimated using Equation 1.

2.6 Determination of the Relationships between Absorbed Daily Dose of Chlorpyrifos from Application Exposure (ADD_A) and Field Factors

An evaluation was carried out to assess the relationships between ADD_A (as a dependant variable) and field factors (as independent variables) which were observed and recorded during the application events. The ADD_A data of the applicators were not normally distributed as judged by Shapiro-Wilk test (p < 0.001). Consequently, the non-parametric Spearman ρ test was applied to evaluate correlations between ADD_A and continuous independent variables (application duration, insecticide formulation quantity, number of spray tanks, farm size, and crop height). For categorical independent variables (type of shirt, incidence of leaky tank, and incidence of insecticide spillage), the Mann-Whitney U test was used to compare the differences in ADD_A levels between groups. The SPSS computer program (Version 20) was used for the analysis.

2.7 Health Risk Characterization

The ADD and LADD data were ranked from the lowest to the highest, after which the Cumulative Probabilities (CPs) were calculated using the equation below:

$$CP(\%) = (i/n+1) \times 100$$
 Equation 3

where, CP is cumulative probability (%), i, the ith point and n, the total number of data points.

The Cumulative Probability Distribution (CPD) plots for ADD and LADD were constructed using the CP values. The risk of adverse health effect was characterized by dividing the exposure dose at the 50th (HQ₅₀) and 95th (HQ₉₅) percentiles by the guideline values set by WHO and USEPA for chlorpyrifos. These two agencies are the major ones in the field of health risk assessment, with the WHO being concerned with global issues and USEPA, with national issues. Countries without their own national guideline values generally rely on those set by these agencies for health risk assessment evaluations. According to the WHO, the acute and chronic guideline values of chlorpyrifos are 100 μ g/kg/day and 10 μ g/kg/day, respectively (WHO 2009). However much lower guideline values have been set by the USEPA. The acute guideline value is set at 5 μ g/kg/day, while the chronic guideline value is set at 0.3 μ g/kg/day (Smegal 2000).

3.0 Results

3.1 Personal Characteristics of the Applicators and Observed Field Factors During Application

The personal characteristics of the applicators and the field factors recorded in this research are presented in Table 1. All the applicators were male aged between 23 to 53 years. Fifty eight percent of the applicators were educated up to Junior High School (JHS) level. The applicators had used insecticides for between 5 and 32 years. The exposure frequency and exposure duration (work life time) of the applicators ranged from 4 to 10 days per years and 25 to 45 years, respectively.Most the applicators wore long trousers (95%) and about half (52%) wore short sleeve shirts. Two of the applicators (9%) used safety glasses during the application while the rest (91%) did not use any PPE. Incidences of pesticide leakage and spillage were observed among 52% and 81% of the applicators, respectively. The mean size of the farms treated was 0.6 ha and crop height was 49 cm. With the quantity of chlorpyrifos (Emulsifiable Concentrate - EC) applied, the mean was 224 mL and duration of application was 82 min.

Variable	Category/Statistic	Quantity
Educational level (%)	Up to Junior High School (9 years of formal education)	58
	Above Junior High School (more than 9 years of formal education)	42
Age (years)	Range Mean	23 to 53 40
Years of insecticide application	Range	5 to 32
	Mean	16
Exposure frequency (days per year)	Range	4 to 10
	Mean	6
Exposure duration (work lifetime) (years)	Range	25 to 45
	Mean	35
Type of trousers (%)	Long	95
	Short	5
Type of shirt (%)	Long Short	52 48
Use of PPE (%)	Yes	48 9
OSC OI I I E (70)	No	91
Leaky tank (%)	Yes	52
Louky tunk (70)	No	48
Spillage (%)	Yes	81
1 8 ()	No	19
Farm size (ha)	Range	0.24 to 1
	Mean	0.61
Crop height (cm)	Range	13 to 100
· · ·	Mean	49
Insecticide quantity (mL)	Range	88 to 600
	Mean	224
Spraying duration (min)	Range	25 to 224
	Mean	82

Table 1: Personal Characteristics of Applicators and Observed Field Factors During Spraying of Rice Crops with Chlorpyrifos in Ghana (n = 21)

3.2 Urinary TCP Levels of the Applicators

The creatinine-normalized background (baseline) and post-application urinary TCP levels found with the applicators in the study are presented in Table 2. Out of a total of 126 urine samples obtained from the applicators, 14 (12 background samples and 2 post-application samples) had TCP levels below the Limit of Quantification (LOQ) ($5\mu g/L$). Generally, measurements below this limit does not necessarily imply that there is zero exposure (Solomon et al. 2005). Thus, these samples were assigned a value of half the LOQ (Beal 2001).

Two applicators (numbers 2 and 9, marked with an asterisk symbol in Table 2) were observed to apply significant quantities (200 and 250 mL) of chlorpyrifos (Dursban, 480g/L EC) with similar application practices to the other applicators. However, they appeared not be exposed based on their post-application TCP levels, which were less than their respective background levels. The chlorpyrifos formulation used by these applicators was therefore suspected to be adulterated or another product substituted. This is common in farming communities in Ghana (MoFA, 2011). Also, applicator number 18 had background TCP level of 124 μ g TCP/g creatinine, which was about 36 times higher than the mean background TCP of the rest of the applicators. It is suggested that the high background TCP found with applicator number 18 might be due to non-reported use of chlorpyrifos product the week prior to the urine sampling, contrary to the requirements of the study. As a result of these considerations, the post-application TCP from the three applicators (marked with asterisk symbol in Table 2) were excluded from the statistical analysis of the study. The exclusion criteria applied in this study were similar to those used in previous studies (Ross et al. 2008; Scher et al. 2008).

The background urinary TCP levels ranged from 1 to 36 μ g TCP/g creatinine with a median of 3 μ g TCP/g creatinine and a mean of 6 μ g TCP/g creatinine. With post-application urinary TCP, the levels found ranged from 11 to 1,550 μ g TCP/g creatinine, with a median of 105 μ g TCP/g creatinine and a mean of 353 μ g TCP/g creatinine.

Applicator	Background	Post-application Urinary TCP d (corrected for background TCP)					
Аррисаци	ТСР	Day 0	Day 1	Day 2	Day 3	Day 4	Total
01	4#	41	95	80	65	54	33:
02*	7	-2	3	0	-1	2	
03	$2^{\#}$	38	37	21	14	3	114
04	5	3	2	1	2	3	1
05	3#	3	3	1#	1	3	1
06	$2^{\#}$	9	9	10	12	4	4
07	8#	20	129	40	36	26	25
08	4#	9	13	6	7	3	3
09*	$2^{\#}$	2	3	$0^{\#}$	0#	-3#	
10	$2^{\#}$	60	70	67	46	34	27
11	9	423	470	301	227	125	155
12	11	99	107	36	23	45	31
13	3#	34	13	20	18	6	9
14	4#	194	193	174	94	116	77
15	3#	24	31	26	10	4	9
16	3#	11	31	30	23	20	11
17	1#	5	13	9	11	5	4
18*	124	136	86	-25	-45	111	26
19	3	5	10	9	6	2 [#]	3
20	4	139	310	173	230	122	97
21	36	372	407	284	153	142	136
Minimum	1	3	2	1	1	2	1
Median	3	29	34	28	20	5	10
Mean	6	83	108	72	54	40	35
SD	8	126	145	96	74	53	48
SEM	2	30	34	23	18	13	11
Maximum	36	420	470	301	230	142	155

Table 2: Urinary TCP ($\mu g/g$ creatinine) Levels of Applicators on Rice Farms in Ghana (n = 21).

*The results from these applicators were excluded from further analysis for reasons outlined in Section 3.3

[#] The original TCP level measured in $\mu g/L$ urine is less than the LOD (5 $\mu g/L$) but was assigned a value of 2.5 $\mu g/L$ as explained in Section 3.2.

3.3 Elimination Half-life of Chlorpyrifos Found with the Applicators

The time-concentration profile of Absorbed Daily Dose (ADD_A) of chlorpyrifos estimated from the TCP levels of the applicators, following a spray event is shown in Figures 2 and 3. The mean ADD_A of chlorpyrifos peaked at 5.5 μ g/kg/day on day one after which the level rapidly declined on the subsequent days. Similar excretion patterns have been reported in previous studies (Mandel et al. 2005; Meuling et al. 2005; Phung et al. 2012b). The decline of chlorpyrifos with time was found to follow first-order kinetics with the following equation from Figure 3:

$$lnADD_A = -0.327Time + 2$$
 (R² = 0.99) Equation 4

The first-order elimination half-life ($t_{1/2}$) of chlorpyrifos with the applicators was determined by using the elimination rate constant (k, 0.327) from Equation 4, and then applying the equation, $t_{1/2} = 0.693/k$ (Toutain and Bousquet-Melou 2004). Thus, $t_{1/2} = 2.1$ days (50 hours).

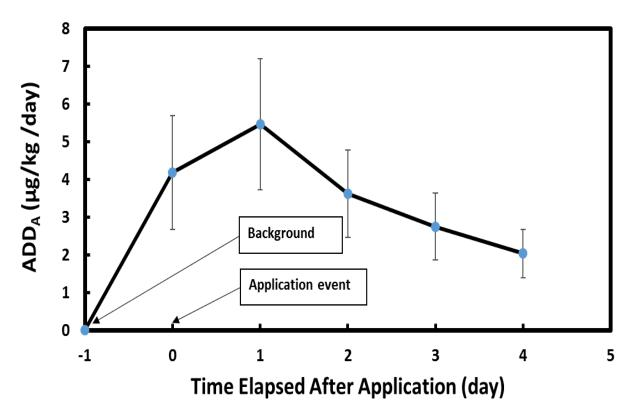


Fig. 2 Time-Absorbed Dose (Mean ADD_A \pm S.E.M) Profile of Chlorpyrifos (Corrected for Background) Found with Applicators on Rice Farms in Ghana After One Application (n = 18)

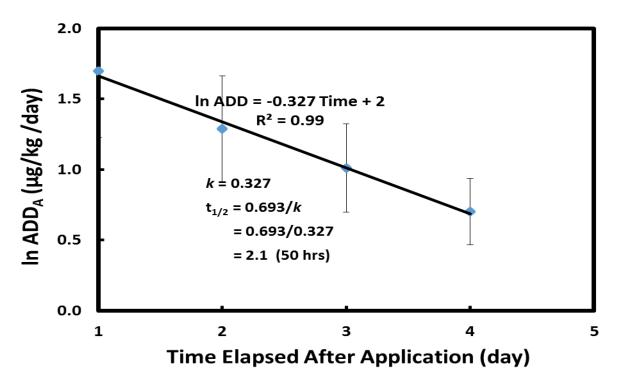


Fig. 3 Semi-Logarithmic Time-Absorbed Dose (Mean $ADD_A \pm S.E.M$) Profile of Chlorpyrifos (Corrected for Background) Found with Applicators on Rice Farms in Ghana After One Application (n = 18)

3.4 Absorbed Doses of Chlorpyrifos found with the Applicators

The Lifetime Average Daily Dose of Chlorpyrifos from Background Exposure (LADD_B), Lifetime Absorbed Daily Dose of Chlorpyrifos from application exposure (LADD_A) and Absorbed Daily Dose of Chlorpyrifos from application exposure (ADD_A) found with the Applicators are shown in Table 3. The LADD_B levels ranged from 0.05 to 2 μ g/kg/day, with a median of 0.2 μ g/kg/day and mean of 0.3 μ g/kg/day. With LADD_A, the levles ranged from 0.01 to 1 μ g/kg/day, with a median of 0.1 μ g/kg/day and a mean of 0.3 μ g/kg/day. The ADD_A levels ranged from 0.7 to 74 μ g/kg/day, with a median of 6 μ g/kg/day and a mean of 19 μ g/kg/day.

Statistic	LADDB	LADDA	ADDA
Minimum	0.05	0.01	0.7
Median	0.2	0.1	6
Mean	0.3	0.3	19
S.D	0.4	0.3	24
S.E.M	0.1	0.07	6
Maximum	2	1	74

Table 3: Absorbed Doses (μ g/kg/day) of Chlorpyrifos with Applicators on Rice Farms in Ghana (n = 18).

3.5 Risk Characterization

3.5.1 Cumulative Probability Distribution (CPD) of Acute and Chronic Exposure Doses of Chlorpyrifos

Generally, exposures to chlorpyrifos occur from background sources (e.g. food, water and air) in the environment, as well as from occupational application. Evaluation of chronic health risk due to chlorpyrifos exposure in this study was based on chronic exposure under three scenarios. These were:

- (1) Lifetime Average Daily Dose of chlorpyrifos from background exposure (LADD_B);
- (2) Lifetime Average Daily Dose of chlorpyrifos from application exposure (LADD_A); and
- (3) Total Lifetime Average Daily Dose of chlorpyrifos from both background and application exposures $(LADD_T)$ (i.e. $LADD_T = LADD_B + LADD_A$).

For acute health risks, the evaluation was based on acute exposure under two scenarios. These were:

(1) Absorbed Daily Dose of chlorpyrifos from application exposure (ADD_A); and

(2) Total Absorbed Daily Dose of chlorpyrifos from both background and application exposures (ADD_T) (i.e. $ADD_T = LADD_B + ADD_A$).

The CPD plots of LADD_B, LADD_A, and LADD_T obtained with the data from Table 4 are presented in Figure 4. The exposure dose at the 50th percentile (CP₅₀) and the 95th percentile (CP₉₅) describes the levels of exposure among the median exposed and the 5% highly-exposed groups, respectively. The dose at CP₅₀ for LADD_B, LADD_A and LADD_T were 0.2 μ g/kg/day, 0.1 μ g/kg/day and 0.4 μ g/kg/day, respectively. At CP₉₅, the dose was 2 μ g/kg/day, 1 μ g/kg/day and 3 μ g/kg/day for LADD_B, LADD_A and LADD_T, respectively.

The CPD plots of ADD_A and ADD_T are presented in Figures 5A and 5B, receptively. The dose at CP₅₀ for both ADD_A and ADD_T were the same (8 μ g/kg/day), whereas, the dose at CP₉₅ for the two exposure scenarios were different at 83 μ g/kg/day and 74 μ g/kg/day, respectively.

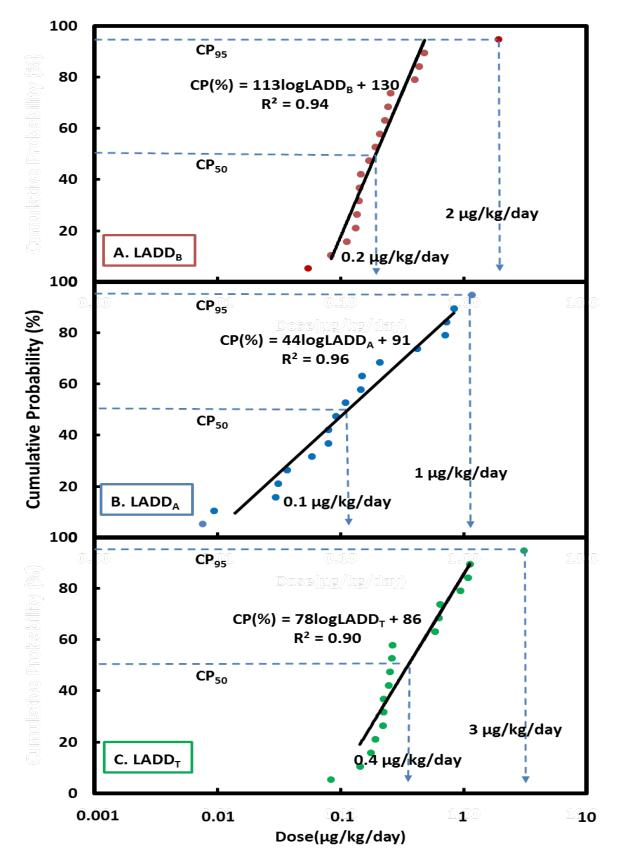


Fig. 4 Cumulative Probability Distribution (CPD) Plots of Chlorpyrifos Chronic Exposure Levels $(LADD_B, LADD_A \text{ and } LADD_T)$ among Applicators on Rice Farms in Ghana (n = 18)

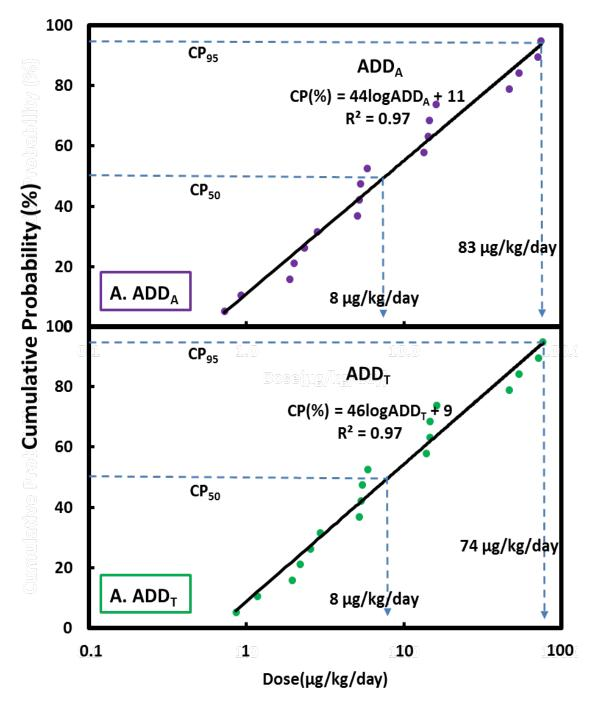


Fig. 5 Cumulative Probability Distribution Plot of Chlorpyrifos Acute Exposure Levels (ADD_A and ADD_T) among Applicators on Rice Farms in Ghana (n = 18)

3.5.2 Hazard Quotients for Acute and Chronic Exposure to Chlorpyrifos

The HQ values obtained for acute and chronic exposure to chlorpyrifos among the applicators are presented in Table 4. Using the acute exposure guideline value of the WHO, HQ_{50} value of 0.08 was obtained for both ADD_A and ADD_T, whereas HQ_{95} values of 0.8 and 0.7 were obtained for ADD_A and ADD_T, respectively. However, with the acute guideline value of the USEPA, HQ_{50} value of 1.6 was obtained for both ADD_A and ADD_T, whereas HQ_{95} values of 16.6 and 14.7 were obtained for ADD_A and ADD_T, respectively.

Applying the chronic guideline value of the WHO, HQ₅₀ values of 0.02, 0.01, and 0.04 were obtained for LADD_B, LADD_A and LADD_T, respectively. With HQ₉₅, values of 0.2, 0.2, and 0.3 were obtained for LADD_B, LADD_A and LADD_T, respectively. Using the chronic guideline value of the USEPA, HQ₅₀ values of 0.7, 0.4 and 1.2 were obtained for LADD_B, LADD_A and LADD_T, respectively. With HQ₉₅, values of 6.5, 4, and 10.4 were obtained for LADD_B, LADD_A and LADD_T, and LADD_T, respectively.

Exposure Dose (µg/kg/day)		Hazard Quotient Value						
Exposure Dose (µg/kg/day)			WHO (Guideline	USEPA Guideline			
Acute Scenario	CP 50	CP95	HQ50	HQ95	HQ50	HQ95		
ADD _A	8	83	0.08	0.8	1.6	16.6		
ADD _T	8	74	0.08	0.7	1.6	14.7		
Chronic Scenario	CP ₅₀	CP95	HQ50	HQ95	HQ50	HQ95		
LADD _B	0.2	2	0.02	0.2	0.7	6.5		
LADDA	0.1	1	0.01	0.1	0.4	4.0		
LADD _T	0.4	3	0.04	0.3	1.2	10.4		

Table 4: Hazard Quotient Values of Chlorpyrifos Exposure Levels at CP_{50} and CP_{95} with Rice Farmers in Ghana (n = 18)

(HQ values > 1 have been bolded)

3.6 Factors Associated with Absorbed Daily Dose of Chlorpyrifos from Application Exposure (ADD_A)

The relationships between field factors and Absorbed Daily Dose from application exposure (ADD_A) were statistically evaluated. The results of the Spearman ρ correlation and Mann-Whitney U tests are presented in Tables 5 and 6, respectively. Table 6 shows that the quantities of insecticide formulation applied were statistically related to the ADD_A levels. Increases in insecticide quantity significantly correlated with increases in ADD_A (r = 0.59, p < 0.05). Application duration was also positively associated with ADD_A levels (r = 0.59, p < 0.05). The number of spray tanks applied by the applicators was also positively correlated with the levels of ADD_A (r = 0.53, p < 0.05). In addition, the educational level of the applicators was positively associated with ADDA levels (p < 0.05). However, farm size, crop height, type of shirt, type of trousers, incidence of leakage, and incidence of spillage, were not statistically associated with the ADD_A levels (p > 0.05).

Variable	ADDA (µg/kg/day)	Insecticide Formulation Quantity (mL)	Applicat ion Duratio n (min)	Farm Size (ha)	Crop Height (cm)	No. of Spray Tank s
ADD _A (µg/kg/day)	1					
Insecticide Formulation Quantity (mL)	0.59*	1				
Application Duration (min)	0.59*	0.87**	1			
Farm Size (ha)	0.19	0.76**	0.65**	1		
Crop Height (cm)	0.27	0.15	0.47*	0.26	1	
No. of Spray Tanks	0.53*	0.99**	0.87**	0.76**	0.15	1

Table 5: Spearman ρ Correlation Coefficient (*r*) Between ADD_A Levels and Independent Continuous Variables (18).

* Correlation is significant at the 0.05 level.

** Correlation is significant at the 0.01 level.

Table 6: Mann-Whitney U Test of Difference in ADD _A (µg/kg/day) Levels Between Groups for
Categorical Variables ($n = 18$).

Variable	n	Mean Rank	U	p-value (2- tailed)
Type of Shirt				
Short sleeve	8	10	36	0.72
Long sleeve	10	9		
Type of Trousers				
Short trousers	1	9.4	6	0.63
Long trousers	17	12		
Incidence of Leaky Tank				
Yes	9	10.3	33	0.51
No	9	8.7		
Incidence of Spillage				
Yes	15	8.8	12	0.21
No	3	13		
Educational Level				
Up to Junior High School	11	12.8	9	0.008
Above Junior High School	7	5.29		

4.0 Discussion

4.1 Elimination Half-life of Chlorpyrifos Found with the Applicators

The half-life of chlorpyrifos (50 hours) determined in the present study is higher than those reported in previous studies, which ranges from 27 to 43 hours (Griffin et al. 1999; Meuling et al. 2005; Nolan et al. 1984; Wang et al. 2016; Williams et al. 2004). The longer half-life found in the present study could be attributable to the octanol/water partition coefficient of the compound. With an octanol/water partition coefficient (log K_{OW}) of 5.0 at 25°C (WHO, 2009), chlorpyrifos would generally exhibit lipophilic properties and therefore has the potential to accumulate in the lipid-rich stratum corneum of applicators (Griffin et al. 2000; Meuling et al. 2005; Moore et al. 2014).

With a half-life of 50 hours in the body, the level of post-application chlorpyrifos with the applicators would be expected to return to background levels in about 10 days after exposure (i.e. 5 half-lives). These findings have important implications for the design of biomonitoring programs to evaluate chlorpyrifos levels among applicators. Exposure to chlorpyrifos has often been evaluated based on urinary TCP levels obtained from the start of application up to 120 hours (5 days) post-application or less (34 hours) (Alexander et al. 2006; Griffin et al. 1999; Meuling et al. 2005; Nolan et al. 1984; Phung et al. 2012b; Rodriguez et al. 2006; Williams et al. 2004). The measurements obtained within these sampling periods would likely under-estimate the levels of chlorpyrifos exposure, since its elimination would still be ongoing beyond these time periods. The findings of the present study also imply that, to accurately measure background exposure levels of chlorpyrifos, applicators should not apply the insecticide for at least 10 days prior to urine samples being taken.

4.2 Lifetime Average Daily Dose of Chlorpyrifos from Background Exposure (LADD_B) Found with the Applicators

Figure 6 shows the LADD_B levels of chlorpyrifos among applicators from various countries. The median level of LADD_B of this study ($0.2 \mu g/kg/day$) is similar to those found among applicators in Vietnam ($0.1 \mu g/kg/day$) (Phung et al. 2012a) Sri-Lanka ($0.2 \mu g/kg/day$) (Aponso 2002), Nicaragua ($0.2 \mu g/kg/day$) (Dowling et al. 2005), USA ($0.2 \mu g/kg/day$) (Alexander et al. 2006) and Thailand ($0.1 \mu g/kg/day$) (Panuwet et al. 2008). This finding possibly reflects comparable dietary exposure levels and household chlorpyrifos use practices among the applicators from these different countries. Background pesticide exposure levels within the population of a country can also be expected to be similar due to common exposure pathways. However, Bakke et al. (2009) have suggested that farmers could have additional sources of exposure. In that study, farmers had significantly elevated background levels of 2,4-D during all seasons, compared to non-farmers ($2 \mu g 2,4-D/g$ creatinine and $0.2 \mu g 2,4-D/g$ creatinine, respectively; p<0.05). Additional background exposure with farmers, may occur through storage of unused pesticides in household premises, household use of empty pesticide containers and washing of pesticide-contaminated farm clothing.

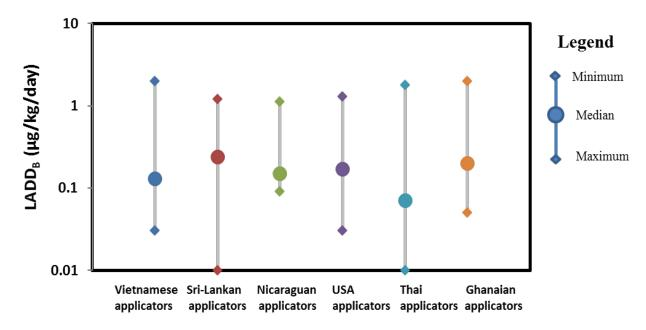


Fig. 6 Chlorpyrifos Exposure Levels from Background Sources (LADD_B) among Applicators from Various Countries, adapted from Phung et al. (2012a) and Phung et al. (2012b)

4.3 Absorbed Daily Dose of Chlorpyrifos from Application Exposure (ADD_A) Found with the Applicators

Figure 7 presents the levels of chlorpyrifos exposure from application among applicators in different countries. The median ADD_A (6 μ g/kg/day) of this study is generally comparable to the levels found with applicators from other developing countries such as Vietnam (8 μ g/kg/day) (Phung et al. 2012b), Sri-Lanka (5 μ g/kg/day) (Aponso 2002) and Nicaragua (9 μ g/kg/day) (Dowling et al. 2005). Conversely, the median ADD_A level of the present study is 22-folds less than that (134 μ g/kg/day) found with applicators in Egypt (Farahat et al. 2010). This is not unexpected because the levels found in the present study were for one spray event, compared to 16 consecutive days of spray events in the case of the Egyptian applicators. The median ADD_A level of the present study was 2.4-folds higher than that (2.5 μ g/kg/day) found with applicators from the USA (Alexander et al. 2006), although the areas (0.6 to 2.5 acres) treated by the applicators of the present study were far less than those (5 to 318 acres) treated by the applicators from USA. These differences are probably due to differences in pesticide handling practices

among applicators in the present study and the applicators in USA. For instance, whereas none of the applicators in the present study used hand gloves, close to 60% of the applicators from USA used hand gloves. Moreover, the application in USA usually involved the applicators operating from an enclosed cab on a tractor. They would thus have had much lower risk of exposure compared to the applicators in the present study who used back packs with hand-held spraying lance.

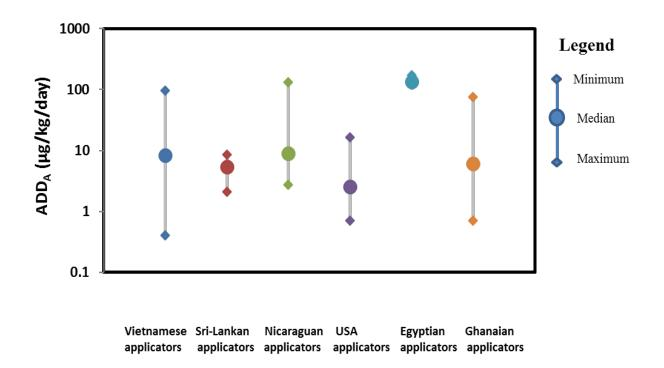


Fig. 7 Chlorpyrifos Exposure Levels from Application (ADD_A) among Applicators in Various Countries, adapted from Phung et al. (2012a)

4.4 Life-time Absorbed Daily Dose of Chlorpyrifos from Application Exposure (LADD_A) Found with the Applicators

The study by Phung et al. (2013) is the only investigation from the scientific literature that has evaluated chronic exposure to chlorpyrifos among agricultural applicators. The median LADD_A (0.1 μ g/kg/day) in the present study is slightly lower than that (0.31 μ g/kg/day) found with

applicators on rice farms in Vietnam (Phung et al. 2013). This difference could be explained by differences in exposure frequencies between the two applicator groups. The applicators in the present study apply chlorpyrifos about 6 times in a year (3 applications per crop season \times 2 crop seasons in a year), whereas the Vietnamese applicators apply chlorpyrifos 10 times in a year (Phung 2012).

4.5 Risk of Adverse Effects from Acute and Chronic Exposure to Chlorpyrifos among the Applicators

The HQ₅₀ (0.08) and HQ₉₅ (0.7 and 0.8) values obtained with the guideline values of the WHO were less than unity. These suggested that there was no risk of adverse health effects among both the median-exposed and 5% highly-exposed applicator groups, with all the acute and chronic exposure scenarios. However, the HQ₅₀ (1.6) and HQ₉₅ (14.7 and 16.6) values calculated with the acute guideline value of the USEPA were more than unity. These suggested that both the median and the 5% highly-exposed groups were at high risk of acute health effects when acute occupational exposure were considered separately (ADD_A), as well as in combination with background exposure (ADD_T). Although, the USEPA chronic exposure guideline value suggested no risk of adverse health effects among the median-exposed group, when background exposure (HQ₅₀, 0.7) and chronic occupational application (HQ₅₀, 0.4) were considered separately, there was risk when the two exposures were considered together (HQ₅₀, 1.2). Among the 5% highly-exposed group, the HQ₉₅ values (4, 6.5 and 10.4) obtained with the chronic exposure guideline value of the USEPA suggested that background exposure and occupational exposure to chlorpyrifos posed high risk of chronic adverse health effects, when considered separately as well as together.

The differences in chlorpyrifos guideline values set by the WHO, USEPA and other regulatory bodies can complicate health risk characterization, as observed in this study. An evaluation carried out by Phung et al. (2015), based on previous human epidemiological studies, shows that adverse health effects may occur at acute chlorpyrifos exposure levels (0.5 to 35.7 μ g/kg/day) far below the acute exposure guideline value of the WHO (100 μ g/kg/day). Such acute adverse effects may include cholinesterase inhibition, subclinical neuropathy, sensory and motor defects. Similarly, the study suggested that adverse health effects may result at chronic exposure levels of 0.3 to 6.7 μ g/kg/day). Some of the possible chronic adverse effects include reproductive, developmental and endocrine defects. In contrast, the acute and chronic exposure guideline values set by the USEPA are at or below exposure doses indicated in the study by Phung et al. (2015). It can therefore be argued that the USEPA's guideline values are not artificially low, but are more protective of public health. Thus, the risk characterisation results of the present study, based on the USEPA guideline values, can be considered more accurate.

4.6 Factors Associated with Absorbed Daily Dose of Chlorpyrifos from Application Exposure (ADD_A)

The quantity of insecticide formulation applied was found to be positively associated with the ADD_A levels (r = 0.59, p < 0.05). Similarly, Phung et al. (2012a) found among rice farmers that, the quantities of chlorpyrifos applied significantly influenced the levels of ADD_A (r = 0.69, p < 0.05). A stepwise multiple linear regression analysis in that study showed that, ADD_A increased by 0.48 μ g/kg/day per gram increase of chlorpyrifos applied. Likewise, Bakke et al. (2009) found among corn farmers that the quantity (kg) of pesticide applied was a predictor (β = 0.008, p < 0.05) of atrazine exposure, measured as urinary atrazine mercapturate (AZM). In a related study based

on previous studies and expert judgement, Marquart et al. (2003) also reported that the quantity of pesticide applied influences the levels of dermal exposure.

Application duration was also positively associated with ADD_A levels (r = 0.59, p < 0.05). Phung et al. (2012a) likewise found that the number of hours spent applying insecticides was positively associated with the level of exposure (r = 0.69). Also, Hines and Deddens (2001) demonstrated that spray duration was a significant determinant of urinary TCP levels and chlorpyrifos concentration in the ambient air among termiticide applicators ($\beta = 0.002$, p < 0.001 and $\beta = 0.006$, p < 0.001, respectively). A possible explanation for the findings of the present study is that, extended application duration normally allows more time for pesticide residues deposited on the skin to be absorbed, particularly for pesticides such as chlorpyrifos that exhibit lipophilic properties (Griffin et al. 2000; Meuling et al. 2005). In evaluating dermal absorption and distribution of organophosphate insecticides with in-vitro human skin model, Moore et al. (2014) found that there was an increased skin reservoir because of extended exposure duration. This increased reservoir would be available for later systemic absorption.

Another field factor that positively correlated with the levels of ADD_A was the number of spray tanks applied by the applicators (r = 0.53, p > 0.05). Some research has shown that hand contamination can be the highest contributor to total exposure among pesticide applicators (Atabila et al. 2017; Baldi et al. 2006; Machera 2003; Vitali et al. 2009), with the most hand contamination occurring during mixing and loading of pesticides into spray tanks (Gao et al. 2014; Kim et al. 2014). None of the applicators in the present study used hand gloves, a situation that predisposed them to direct hand contamination. Alexander et al. (2006) similarly found among licensed applicators who applied liquid chlorpyrifos with boom sprayers that, urinary TCP levels

significantly increased with increase in the number of spray loads applied. The mean urinary TCP levels found among applicators who used 1 to 2, 3 to 5, and more than 5 spray loads were 24, 29 and 76 μ g TCP/L urine, respectively (p < 0.05).

In addition, the educational level of the applicators was found to influence the ADD_A levels. Applicators with educational levels up to Junior High School had higher ADD_A levels (mean rank of 12.8) compared to those with educational levels above Junior High School (mean rank of 5.29). Similar findings have been reported by Phung et al. (2012a). Generally, highly educated applicators are more likely to access, read and understand information on pesticide health risks and exposure minimization strategies. They are therefore more likely to handle pesticides safely, compared to applicators with minimal educational level (Jallow et al. 2017).

Some of the independent variables were found to be significantly associated with one another. Insecticide quantity positively correlated with spraying duration, farm size and the number of spray tanks applied (p > 0.01). Spray duration was also positively related with farm size, crop height and the number of spray tanks applied (p > 0.05). Moreover, the number of spray tanks applied was positively associated with farm size (p > 0.01). Consequently, some of the identified associations between ADD_A levels and the independent variables in this study can be secondary and may require multiple linear regression analysis to identify the primary associations. However, such analysis was not carried out, owing to the small sample size of the study. Generally, a minimum of 50 observations is required for multiple linear regression analysis (Van Voorhis and Morgan 2007).

In contrast to the above-mentioned field factors, farm size, crop height, type of shirt, type of trousers, incidence of leakage, and incidence of spillage, did not statistically influence the ADD_A levels in this study (p > 0.05).

5.0 Conclusions

Prior to application, the median absorbed dose of chlorpyrifos (background exposure) with the applicators was 0.2 μ g/kg/day (range, 0.05 to 2 μ g/kg/day). Following application, the median absorbed dose of chlorpyrifos (application exposure) increased 30-fold to 6 μ g/kg/day (range, 0.7 to 74 μ g/kg/day). The mean elimination half-life (t_{1/2}) of chlorpyrifos was calculated to be 50 hours, which suggested that the levels of chlorpyrifos found with the applicators would be expected to return to background levels about 10 days after exposure (i.e. 5 half-lives).

The WHO guideline values suggested that there was no risk of chlorpyrifos adverse health effects among both the median-exposed and 5% highly-exposed applicator groups, with all the acute and chronic exposure scenarios evaluated. However, the USEPA's guideline value suggested risk of acute adverse health effects among the median-exposed group (HQ_{50} 1.6) and the 5% highlyexposed group (HQ_{95} 16.6), due to exposure from occupational application (ADD_A). Also, risks of acute adverse effects are suggested due to the combined exposure from background and occupational application (ADD_T) among the median-exposed group (HQ_{50} 1.6) and the 5% highlyexposed group (HQ_{95} 14.7). With chronic adverse effects, the USEPA's guideline value suggested risks among the median-exposed group from the combined chlorpyrifos exposure from background and occupational application ($LADD_T$), as the HQ value exceeded unity (HQ_{50} 1.2). Also, there was risk of chronic health effects among the 5% highly-exposed group, due to exposure from background (LADD_B) (HQ₉₅ 6.5), occupational application (LADD_A) (HQ₉₅ 4), as well as from the combined exposure from background and occupational application (LADD_T) (HQ₉₅ 10.4).

The quantity of chlorpyrifos formulation applied, application duration and the number of spray tanks applied, positively correlated with the levels of chlorpyrifos exposure from occupational application (p < 0.05). Therefore, to reduce chlorpyrifos exposure and health risk among applicators, interventions may be targeted at reducing the quantity of insecticide applied, duration of application and the number of spray tanks applied. Also, the applicators may consider positioning the lance of spray device sideways in order not to walk into the sprayed areas to avoid excessive contamination.

References

- Albertini R, Bird M, Doerrer N, Needham L, Robison S, Sheldon L, Zenick H (2006) The Use Of Biomonitoring Data In Exposure And Human Health Risk Assessments Environ Health Perspect 114:1755–1762 doi:10.1289/ehp.9056
- Alexander BH, Burns CJ, Bartels MJ, Acquavella JF, Mandel JS, Gustin C, Baker BA (2006) Chlorpyrifos exposure in farm families: results from the farm family exposure study J Expo Sci Environ Epidemiol 16:447-456 doi:10.1038/sj.jes.7500475
- Amoah P, Drechsel P, Abaidoo RC, Ntow WJ (2006) Pesticide and pathogen contamination of vegetables in Ghana's urban markets Arch Environ Contam Toxicol 50:1-6 doi:10.1007/s00244-004-0054-8
- Aponso GLM (2002) Exposure and health risk assessment for farmers occupationally exposed to chlorpyrifos in Sri Lanka and drinking water and house dust analysis for chlorpyrifos. Thesis, Oregon State University
- Atabila A, Phung DT, Hogarh JN, Osei-Fosu P, Sadler R, Connell D, Chu C (2017) Dermal exposure of applicators to chlorpyrifos on rice farms in Ghana Chemosphere 178:350-358 doi:<u>http://dx.doi.org/10.1016/j.chemosphere.2017.03.062</u>
- Baker BA, Alexander BH, Mandel JS, Acquavella JF, Honeycutt R, Chapman P (2005) Farm Family Exposure Study: methods and recruitment practices for a biomonitoring study of pesticide exposure J Expo Anal Environ Epidemiol 15:491-499 doi:10.1038/sj.jea.7500427
- Bakke B et al. (2009) Exposure to atrazine and selected non-persistent pesticides among corn farmers during a growing season J Expo Sci Environ Epidemiol 19:544-554 doi:10.1038/jes.2008.53
- Baldi I, Lebailly P, Jean S, Rougetet L, Dulaurent S, Marquet P (2006) Pesticide contamination of workers in vineyards in France J Expo Sci Environ Epidemiol 16:115-124 doi:10.1038/sj.jea.7500443
- Barr DB, Angerer J (2006) Potential uses of biomonitoring data: a case study using the organophosphorus pesticides chlorpyrifos and malathion Environ Health Perspect 114:1763-1769
- Barr DB, Wilder LC, Caudill SP, Gonzalez AJ, Needham LL, Pirkle JL (2005) Urinary Creatinine Concentrations in the U.S. Population: Implications for Urinary Biologic Monitoring Measurements Environ Health Perspect 113:192-200 doi:10.1289/ehp.7337
- Beal SL (2001) Ways to fit a PK model with some data below the quantification limit J Pharmacokinet Pharmacodyn 28:481-504
- Cocker J, Mason HJ, Warren ND, Cotton RJ (2011) Creatinine adjustment of biological monitoring results Occup Med (Lond) 61:349-353 doi:10.1093/occmed/kqr084
- Colombo A, Orsi F, Bonfanti P (2005) Exposure to the organophosphorus pesticide chlorpyrifos inhibits acetylcholinesterase activity and affects muscular integrity in Xenopus laevis larvae Chemosphere 61:1665-1671 doi:10.1016/j.chemosphere.2005.04.005
- Costa LG (2006) Current issues in organophosphate toxicology Clin Chim Acta 366:1-13 doi:10.1016/j.cca.2005.10.008
- Das GP, Jamil K, Rahman MF (2006) Effect of four organophosphorus compounds on human blood acetylcholinesterase: in vitro studies Toxicol Mech Methods 16:455-459 doi:10.1080/15376520600719281
- Dowling KC, Blanco LE, Martinez I, Aragon A, Bernard CE, Krieger RI (2005) Urinary 3,5,6-trichloro-2pyridinol levels of chlorpyrifos in Nicaraguan applicators and small farm families Bull Environ Contam Toxicol 74:380-387
- Eaton DL et al. (2008) Review of the toxicology of chlorpyrifos with an emphasis on human exposure and neurodevelopment Crit Rev Toxicol 38 Suppl 2:1-125 doi:10.1080/10408440802272158
- Farahat FM et al. (2011) Biomarkers of chlorpyrifos exposure and effect in Egyptian cotton field workers Environ Health Perspect 119:801-806 doi:10.1289/ehp.1002873
- Farahat FM et al. (2010) Chlorpyrifos exposures in Egyptian cotton field workers Neurotoxicology 31:297-304 doi:10.1016/j.neuro.2010.02.005
- Fenske RA, Farahat FM, Galvin K, Fenske EK, Olson JR (2012) Contributions of inhalation and dermal exposure to chlorpyrifos dose in Egyptian cotton field workers Int J Occup Environ Health 18:198-209 doi:10.1179/1077352512z.0000000030

- Fosu-Mensah BY, Okoffo ED, Darko G, Gordon C (2016) Organophosphorus pesticide residues in soils and drinking water sources from cocoa producing areas in Ghana Environmental Systems Research 5:10 doi:10.1186/s40068-016-0063-4
- Gao B et al. (2014) Measurement of operator exposure to chlorpyrifos Pest management science 70:636-641 doi:10.1002/ps.3601
- Garabrant DH et al. (2009) Cholinesterase inhibition in chlorpyrifos workers: Characterization of biomarkers of exposure and response in relation to urinary TCPy J Expo Sci Environ Epidemiol 19:634-642 doi:10.1038/jes.2008.51
- Gerken A, Suglo A, M B (2001) Crop Protection Policy in Ghana: An Economic and Institutional Analysis of Current Practice and Factors Influencing Pesticide Use. Institute of Horticultural Economics, Hannover, Germany
- Griffin P, Mason H, Heywood K, Cocker J (1999) Oral and dermal absorption of chlorpyrifos: a human volunteer study Occup Environ Med 56:10-13
- Griffin P, Payne M, Mason H, Freedlander E, Curran AD, Cocker J (2000) The in vitro percutaneous penetration of chlorpyrifos Hum Exp Toxicol 19:104-107
- Grube A, Donaldson D, Kiely T, Wu L (2011) Pesticides industry sales and usage US EPA, Washington, DC
- Health Canada (2014) Re-evaluation Decision for Propoxur. Health Canada Pest Management Regulatory Agency, Ottawa, Ontario
- Hines CJ, Deddens JA (2001) Determinants of chlorpyrifos exposures and urinary 3,5,6-trichloro-2pyridinol levels among termiticide applicators Ann Occup Hyg 45:309-321
- Jallow MFA, Awadh DG, Albaho MS, Devi VY, Thomas BM (2017) Pesticide Knowledge and Safety Practices among Farm Workers in Kuwait: Results of a Survey Int J Environ Res Public Health 14:340 doi:10.3390/ijerph14040340
- John EM, Shaike JM (2015) Chlorpyrifos: pollution and remediation Environ Chem Lett 13:269-291 doi:10.1007/s10311-015-0513-7
- Kim E, Lee J, Sung J, Lee J, Shin Y, Kim J (2014) Exposure and Risk Assessment for Operator Exposure to Insecticide Acetamiprid during Water Melon Cultivation in Greenhouse using Whole Body Dosimetry The Korean Journal of Pesticide Science 18:247-257 doi:10.7585/kjps.2014.18.4.247
- Kolavalli S et al. (2012) Economic Transformation in Ghana: Where Will the Path Lead? International Food Policy Research Institute,
- Lu C, Bravo R, Caltabiano LM, Irish RM, Weerasekera G, Barr DB (2005) The presence of dialkylphosphates in fresh fruit juices: implication for organophosphorus pesticide exposure and risk assessments J Toxicol Environ Health A 68:209-227 doi:10.1080/15287390590890554
- Machera K (2003) Determination of potential dermal and inhalation operator exposure to malathion in greenhouses with the whole body dosimetry method Ann Occup Hyg 47:61-70 doi:10.1093/annhyg/mef097
- Mandel JS, Alexander BH, Baker BA, Acquavella JF, Chapman P, Honeycutt R (2005) Biomonitoring for farm families in the Farm Family Exposure Study Scand J Work Environ Health 31:98-104
- Marquart J, Brouwer DH, Gijsbers JH, Links IH, Warren N, van Hemmen JJ (2003) Determinants of dermal exposure relevant for exposure modelling in regulatory risk assessment Ann Occup Hyg 47:599-607
- Mattah MM, Mattah PAD, Futagbi G (2015) Pesticide Application among Farmers in the Catchment of Ashaiman Irrigation Scheme of Ghana: Health Implications J Environ Public Health 2015:7 doi:10.1155/2015/547272
- Meuling WJ, Ravensberg LC, Roza L, van Hemmen JJ (2005) Dermal absorption of chlorpyrifos in human volunteers Int Arch Occup Environ Health 78:44-50 doi:10.1007/s00420-004-0558-6
- MoFA Ministry of Food and Agriculture (2011) Ghana Commercial Agriculture Project (GCAP) Pest Management Plan. Ministry of Food and Agriculture, Accra
- Mohabbati-Kalejahi E, Azimirad V, Bahrami M, Ganbari A (2012) A review on creatinine measurement techniques Talanta 97:1-8 doi:10.1016/j.talanta.2012.04.005

- Moore CA, Wilkinson SC, Blain PG, Dunn M, Aust GA, Williams FM (2014) Percutaneous absorption and distribution of organophosphates (chlorpyrifos and dichlorvos) following dermal exposure and decontamination scenarios using in vitro human skin model Toxicol Lett 229:66-72 doi:10.1016/j.toxlet.2014.06.008
- Nolan RJ, Rick DL, Freshour NL, Saunders JH (1984) Chlorpyrifos: pharmacokinetics in human volunteers Toxicol Appl Pharmacol 73:8-15
- Okoffo ED, Mensah M, Fosu-Mensah BY (2016) Pesticides exposure and the use of personal protective equipment by cocoa farmers in Ghana Environmental Systems Research 5:17 doi:10.1186/s40068-016-0068-z
- Panuwet P, Prapamontol T, Chantara S, Thavornyuthikarn P, Montesano MA, Whitehead RD, Jr., Barr DB (2008) Concentrations of urinary pesticide metabolites in small-scale farmers in Chiang Mai Province, Thailand Sci Total Environ 407:655-668 doi:10.1016/j.scitotenv.2008.08.044
- Phung DT (2012) Assessing and Reducing Risk Due to Chlorpyrifos Use among Rice Farmers in Vietnam: From Probabilistic Risk Assessment to Safety Strategy Development. Thesis, Griffith University
- Phung DT, Connell D, Chu C (2015) A new method for setting guidelines to protect human health from agricultural exposure by using chlorpyrifos as an example Ann Agric Environ Med 22:275-280 doi:10.5604/12321966.1152080
- Phung DT, Connell D, Miller G, Chu C (2012a) Probabilistic assessment of chlorpyrifos exposure to rice farmers in Viet Nam J Expo Sci Environ Epidemiol 22:417-423 doi:10.1038/jes.2012.32
- Phung DT et al. (2012b) Biological monitoring of chlorpyrifos exposure to rice farmers in Vietnam Chemosphere 87:294-300 doi:10.1016/j.chemosphere.2011.11.075
- Phung DT, Connell D, Yu Q, Chu C (2013) Health risk characterization of chlorpyrifos using epidemiological dose-response data and probabilistic techniques: a case study with rice farmers in Vietnam Risk Anal 33:1596-1607 doi:10.1111/risa.12023
- Rauh VA et al. (2012) Brain anomalies in children exposed prenatally to a common organophosphate pesticide Proc Natl Acad Sci U S A 109:7871-7876 doi:10.1073/pnas.1203396109
- Rodriguez T, Younglove L, Lu C, Funez A, Weppner S, Barr DB, Fenske RA (2006) Biological monitoring of pesticide exposures among applicators and their children in Nicaragua Int J Occup Environ Health 12:312-320 doi:10.1179/oeh.2006.12.4.312
- Ross J, Chester G, Driver J, Lunchick C, Holden L, Rosenheck L, Barnekow D (2008) Comparative evaluation of absorbed dose estimates derived from passive dosimetry measurements to those derived from biological monitoring: validation of exposure monitoring methodologies J Expo Sci Environ Epidemiol 18:211-230 doi:10.1038/sj.jes.7500591
- Scher DP, Sawchuk RJ, Alexander BH, Adgate JL (2008) Estimating absorbed dose of pesticides in a field setting using biomonitoring data and pharmacokinetic models J Toxicol Environ Health A 71:373-383 doi:10.1080/15287390701801638
- Smegal DC (2000) Human health risk assessment Chlorpyrifos. U.S. Environmental Protection Agency, Washington D C
- Solomon KR, Houghton D, Harris SA (2005) Nonagricultural and residential exposures to pesticides Scand J Work Environ Health:74-81
- Toutain PL, Bousquet-Melou A (2004) Plasma terminal half-life J Vet Pharmacol Ther 27:427-439 doi:10.1111/j.1365-2885.2004.00600.x
- USEPA United States Environmental Protection Agency (2007) Dermal Exposure Assessment: A Summary of EPA Approaches. United States Environmental Protection Agency, Washington, DC
- Van Voorhis CRW, Morgan BL (2007) Understanding Power and Rules of Thumb for Determining Sample Sizes Tutorials in Quantitative Methods for Psychology 3:43 - 50
- Vitali M, Protano C, Del Monte A, Ensabella F, Guidotti M (2009) Operative modalities and exposure to pesticides during open field treatments among a group of agricultural subcontractors Arch Environ Contam Toxicol 57:193-202 doi:10.1007/s00244-008-9225-3

- Wang L, Liu Z, Zhang J, Wu Y, Sun H (2016) Chlorpyrifos exposure in farmers and urban adults: Metabolic characteristic, exposure estimation, and potential effect of oxidative damage Environ Res 149:164-170 doi:10.1016/j.envres.2016.05.011
- WHO World Health Organization (2015) Ghana: WHO Statistical Profile. World Health Organization,
- WHO (2009) WHO Specifications and Evaluations for Public Health Pesticides Chlorpyrifos. World Health Organization, Geneva, Switzerland
- Whyatt RM et al. (2004) Prenatal insecticide exposures and birth weight and length among an urban minority cohort Environ Health Perspect 112:1125-1132
- Williams RL, Aston LS, Krieger RI (2004) Perspiration increased human pesticide absorption following surface contact during an indoor scripted activity program J Expo Anal Environ Epidemiol 14:129-136 doi:10.1038/sj.jea.7500301
- Yang CC, Deng JF (2007) Intermediate syndrome following organophosphate insecticide poisoning J Chin Med Assoc 70:467-472 doi:10.1016/s1726-4901(08)70043-1